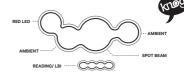
bandicoot



QUICK START GUIDE

GET STARTED

Bandicoot comes locked

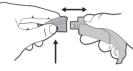
TO UNLOCK: Hold both buttons for 3 seconds. White light with flash twice showing that Bandicoot is unlocked.

OPERATION

Turn On: Long press of big button Turn Off: Long Press of big button

Change Modes: Short press of big button
Adjust Brightness: There are 4 brightness settings.
Quick press of small button.

CHARGING



Fully charge the Bandicoot before the first use.

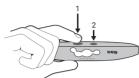
To charge, press the button on the back to access USB. Then charge in any USB charge port.

Charge time: 3.5 hr

HEADSTRAP

Secure the band with snap buttons. Once you've found your size you can set and forget.

Me pade





TIP!

The Bandicoot's favourite source of food is the PWR bank by Knog ...



CHECKING BATTERY LEVEL

When turned off quick press the small button.
The reading lights will show the battery level.





•	∷ 00	25%
•	• ;;; 0	50%
•	• • 🔆	75%
	2'2'2'	100%

When fully charged lig will flash for 2 mins the turn off

LOCK BUTTON

Hold both buttons for 3 seconds. Red light will flash twice to show that Bandicoot is locked. If you accidentally press any button when the Bandicoot is locked the red light will flash twice. TO UNLOCK: Hold both buttons for 3 seconds. White light with flash twice showing that Bandicoot is unlocked.





MODEMAKER

ModeMaker app allows you to program your light's modes. In each mode, you can use sliders to increase brightness (on constant modes) or frequency (on flash modes). So if you like life simple or sophisticated, you're covered. Visit knog.com.au/modemaker to download the desktop app. Plug in your Bandicoot, register, though a common the library into the 8 allocated mode spaces. Once you've dragged a mode in you can then tailor it. Then once you're happy, select upload and you're good to go!

MODES / LUMEN	MAX LUMEN RUNTIME	MIN LUMEN RUNTIME
Combo 100 Lm	2 hr	13 hr
Spot 85 Lm	2.5 hr	17 hr
Ambient 35 Lm	5.5 hr	28 hr
Red Led 8 Lm	7 hr	32 hr
Reading 6 Lm	24 hr	80 hr

CARE & MAINTENANCE

To clean: wipe with cloth, don't use harsh chemicals, air dry, don't sun dry.

WARRANTY

The light is guaranteed for 2 years against manufacturing defects only. The battery is guaranteed for 6 months against manufacturing defects only. See the website for more details. KNOG.COM.AU